

FAST' T'ajweed Intensive Workshop

Rules of Stopping (Waqf)



Rules of Waqf (Stopping at a Letter)

How to stop?



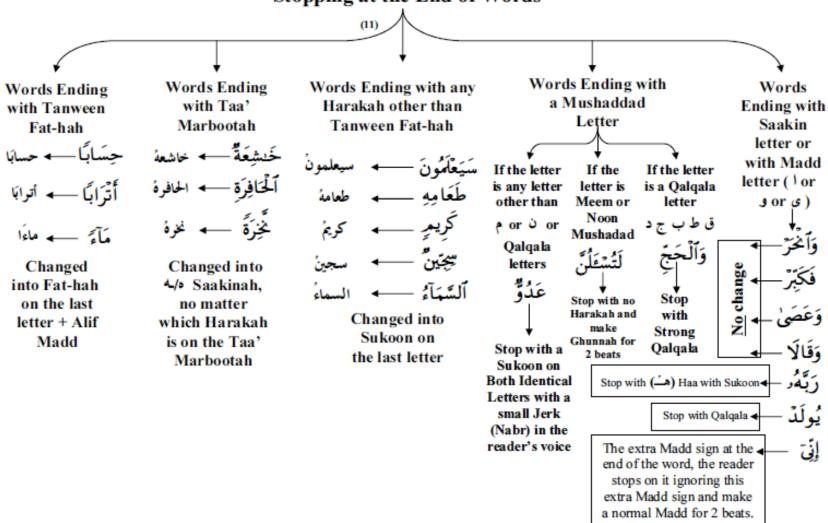
- We break our voice and breath to stop at a word.
- Different signs are used in the Quran to indicate whether or not we should stop.

Signs used in the Holy Quran	What to do?
ذ ص صل لا	Don't stop, carry on reading
س سکته	A quick pause without breaking your breath
ط م ج قف	Do stop
End of verse	Do stop

Rules of Stopping



Stopping at the End of Words

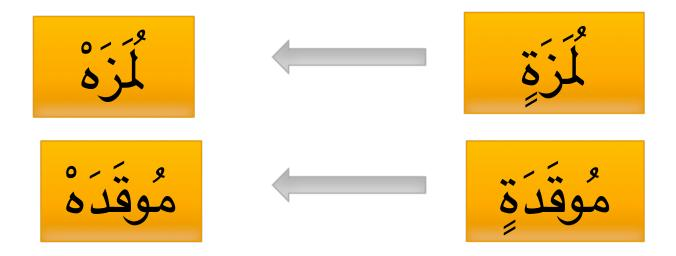


¹¹ This is the way the reader should atop on any word while reciting Quran

How to stop?



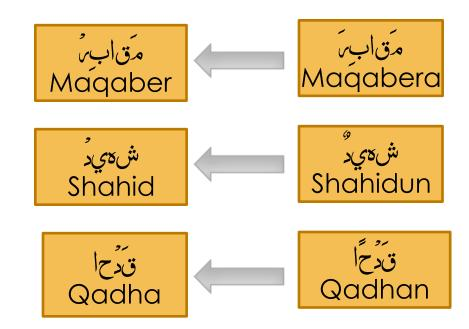
- When we want to stop at a word, we need to look at the last letter of that word:
- If the last letter is small Ta is it becomes small Ha Sakinah is



How to stop?

Connect with Queragy

- If the last letter is not small Ta, we look at the Harakah of the last letter:
 - For single harakah, such as Fat-hah, Dhammah and Kasrah, change it into Saakinah/Sukun
 - For Double Fat-hah and Double Dhammah, change it into Saakinah/Sukun
 - For Double Fat-hah, change it into Alif



In short:

If the last letter has double Fatah, it becomes Alif Any other harakah changes into Sukun

How to stop with a Shaddah letter?



When you stop on a letter with Shaddah , read that letter with force:

How to stop at سکته sign?



- When we see the with sign after a word, we need to have a short pause at that word, then continue with the recitation WITHOUT breaking out breath.
- When we keep the pause, we must not break our breath.
- Examples:



Recitation Practice Time ©

Let's Hear it!